

Description

The Vibrating Wire Settlement Cell measures settlement and heave in soil and rockfill. Using measurement data from the settlement cell can help to control further displacement.

The cell consists of a Vibrating Wire pressure transducer connected via a pair of water filled nylon tubes to a hydraulic datum pot located on stable ground.

Vertical movement of the cell relative to its readout location results in a change in liquid pressure within the chamber, which is recorded in metres of water and is translated into the amount of settlement or heave.

The Vibrating Wire Settlement Cell can take measurements beneath concrete and earth structures at locations that are inaccessible to other types of instruments.

Features

- Uses proven Vibrating Wire technology
- 15m and 30m ranges available
- Borehole, trench and low profile types available
- No vertical rods or tubes to interfere with construction
- Twin liquid lines allow for recirculation of water through the system after installation
- Does not require access above sensor to acquire data

Benefits

- Accurate, repeatable readings over long cable lengths
- Long working life, long-term stability and reliability
- Over-voltage surge arrestor protects against electrical damage
- Connecting cable is strong, armoured and flexible
- Measurements unaffected by lateral movements



Comprehensive information about this product and our full range is available at www.soil.co.uk If you would like to speak with someone directly please call +44 (0)1825 765044 or email sales@soil.co.uk

VIBRATING WIRE PRINCIPLE



A high carbon steel wire is held in tension between a fixed point and a movable point within the sensor.

The physical changes measured by the sensor result in small changes to the position of the movable point which results in a change to the tension of the wire.

The wire may be excited by either plucking or sweeping via a coil adjacent to the wire. The resulting resonant frequency (which is relative to the tension of the wire) is then recorded by the same coil. The reading can be displayed by instrument readout or recorded by data logging equipment.

Operation

The cell is installed in a borehole or trench. Vertical displacement of the cell relative to the datum location results in a liquid pressure change at the transducer.

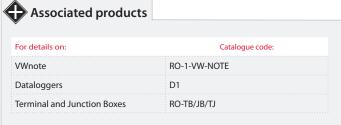
To measure the pressure change and hence the amount of displacement, a Vibrating Wire readout or data logger provides a direct reading of fluid pressure acting on the cell. The pressure is displayed in metres of water and can be recorded for comparison with previously recorded data.

Applications

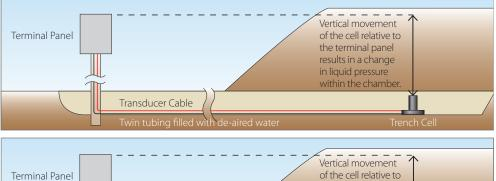
The Settlement Cell is used for monitoring settlement in soil and rockfill.

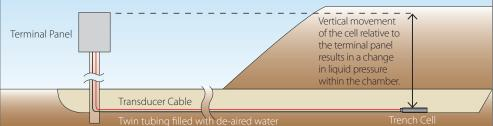
Typical monitoring applications include:


- Measuring vertical displacement beneath and within embankments, earth and rockfill dams
- Measuring vertical displacement of oil tanks and building foundations
- Subsidence



View our full product range on www.soil.co.uk







THE TECHNICAL RATING FOR THIS PRODUCT:





As the correct installation of any monitoring sensor or system is vital to maximise performance and accuracy, Soil Instruments makes the following recommendations, for the skill level of the installation contractor.

ADDITIONAL SUPPORT

We offer installation and monitoring services to support this system. For more information please email: sales@soil.co.uk or call: +44 (0) 1825 765044

ADVANCED



The installer is trained and experienced in the installation of this type of instrument or systems, and is ideally a specialist Instrumentation and Monitoring contractor.

INTERMEDIATE



The installer already has previous experience and/or training in the installation of this instrument or system.

BASIC



As a minimum the installer has read and fully comprehends the manual, and if possible has observed these instruments or systems being installed by others.

S	pe	cifi	ca	tic	ns
_	ρc		Cu	CIC	,,,,

Settlement Cell/Transducer	15 metres		30 metres
Range	150kPa		300kPa
Material		316 Stainless Steel	
Accuracy		±0.1% full scale	
Linearity		±0.1% full scale	
Resolution ¹		0.025% full scale	
Over range		200% full scale	
Diaphragm displacement		<0.001 cm ³	
Temperature range		-20 to +80°C	
Excitation method		Pluck and sweep	
Operating frequency		1600 to 3000Hz	

Thermistor

Type	NTC 3k Ω
Accuracy	0.5℃
Resolution ¹	0.1℃
Graduation marker material	Stainless Steel

Cell Dimensions

Cell type	Borehole	Trench	Low Profile
Cell diameter	114.5mm	114.5mm	n/a
Cell length	374mm	374mm	n/a
Cell dimensions	n/a	n/a	286mm x 111.8mm x 40mm
Base size	n/a	300mm x 300mm x 12mm	200mm x 420mm x 5mm

Cable

Туре	2 core armoured PVC outer sheath	4 core armoured PVC outer sheath
Diameter	12mm	13mm
Weight	220g/m	336g/m

Tubing

Type	Twin ¼inch nylon tubes inside polyethylene jacket

¹Dependent on readout

Ordering Information

Vibrating Wire Trench Type Settlement Cells

,,	
S8-1.10-15	15 metre settlement range
S8-1.10-15-T	15 metre settlement range with thermistor
S8-1.10-30	30 metre settlement range
S8-1.10-30-T	30 metre settlement range with thermistor

Vibrating Wire Borehole Type Settlement Cells

S8-1.11-15	15 metre settlement range
S8-1.11-15-T	15 metre settlement range with thermistor
S8-1.11-30	30 metre settlement range
S8-1.11-30-T	30 metre settlement range with thermistor

Vibrating Wire Low Profile Trench Type Settlement Cells

S8-1.12-15	Low profile 15 metre range settlement (150kPa)
S8-1.12-15-T	Low profile 15 metre range settlement, with thermistor (150kPa)
S8-1.12-30	Low profile 30 metre range settlement (300kPa)
S8-1.12-30-T	Low profile 30 metre range settlement, with thermistor (300kPa)

Connecting Cables, Tubes a	nd Fittings
CA-1.1-2-A	Armoured cable, 2 cores; 1.5mm², PVC jacket, priced per metre
CA-1.1-4-A	Armoured cable, 4 cores; 1.5mm ² , PVC jacket; for instruments with thermistors, priced per metre
N6-2.5	Twin ¼inch tubing; priced per metre
V6-3.19	Female quick release coupling, 1⁄4 inch
V6-3.20	Male quick release coupling, ¼inch
V6-3.21	Quick release coupling set, ¼inch
V6-3.5	Spare nut and olive, Enots ¼inch
V6-3.7	Straight coupling, Enots ¼inch, 2No. required per twin tube connection
CA-4.1	Joint sealing kit
	Coloured adhesive tapes, set of 10No.
ZA-4.3	Crimping tool
CA-4.4	Crimping sleeves, set of 100No
W3-4.8	Tube cutter
W6-6.1	Nylon ties, 150mm x 3.5mm, pack of 100No.
ST1-3.5	Nylon ties, 370mm x 4.7mm, pack of 100No.
Terminal Panel Hydraulic Terminal and Datum F	Panel – ¼inch tubing
S8-3.10-1	For 1No. settlement cell
58-3.10-2	For 2No. settlement cells
58-3.10-3	For 3No. settlement cells
58-3.10-3 58-3.10-4	For 3No. settlement cells For 4No. settlement cells
58-3.10-3 58-3.10-4 58-3.10-5	For 3No. settlement cells For 4No. settlement cells For 5No. settlement cells
58-3.10-3 58-3.10-4 58-3.10-5 58-3.10-6	For 3No. settlement cells For 4No. settlement cells For 5No. settlement cells For 6No. settlement cells
58-3.10-3 58-3.10-4 58-3.10-5 58-3.10-6 58-3.10-7	For 3No. settlement cells For 4No. settlement cells For 5No. settlement cells For 6No. settlement cells For 7No. settlement cells
58-3.10-3 58-3.10-4 58-3.10-5 58-3.10-6 58-3.10-7 58-3.10-8	For 3No. settlement cells For 4No. settlement cells For 5No. settlement cells For 6No. settlement cells For 7No. settlement cells For 8No. settlement cells
58-3.10-3 58-3.10-4 58-3.10-5 58-3.10-6 58-3.10-7 58-3.10-8 58-3.10-9	For 3No. settlement cells For 4No. settlement cells For 5No. settlement cells For 6No. settlement cells For 7No. settlement cells For 8No. settlement cells For 9No. settlement cells
58-3.10-3 58-3.10-4 58-3.10-5 58-3.10-6 58-3.10-7 58-3.10-8 58-3.10-9 58-3.10-10	For 3No. settlement cells For 4No. settlement cells For 5No. settlement cells For 6No. settlement cells For 7No. settlement cells For 8No. settlement cells For 9No. settlement cells For 10No. settlement cells
58-3.10-3 58-3.10-4 58-3.10-5 58-3.10-6 58-3.10-7 58-3.10-8 58-3.10-9 58-3.10-10 58-3.10-11	For 3No. settlement cells For 4No. settlement cells For 5No. settlement cells For 6No. settlement cells For 7No. settlement cells For 8No. settlement cells For 9No. settlement cells For 10No. settlement cells For 11No. settlement cells
58-3.10-3 58-3.10-4 58-3.10-5 58-3.10-6 58-3.10-7 58-3.10-8 58-3.10-9 58-3.10-10 58-3.10-11 W6-5.1	For 3No. settlement cells For 4No. settlement cells For 5No. settlement cells For 6No. settlement cells For 7No. settlement cells For 7No. settlement cells For 8No. settlement cells For 9No. settlement cells For 11No. settlement cells For 11no. settlement cells For 11no. settlement cells Terminal cabinet; 600mm x 600mm x 250mm, includes wall mounting and shuttering. For up to 4No. cell terminal panel
58-3.10-3 58-3.10-4 58-3.10-5 58-3.10-6 58-3.10-7 58-3.10-8 58-3.10-9 58-3.10-10 58-3.10-11	For 3No. settlement cells For 4No. settlement cells For 5No. settlement cells For 6No. settlement cells For 7No. settlement cells For 8No. settlement cells For 9No. settlement cells For 10No. settlement cells For 11No. settlement cells
58-3.10-3 58-3.10-4 58-3.10-5 58-3.10-6 58-3.10-7 58-3.10-8 58-3.10-9 58-3.10-10 58-3.10-11 W6-5.1	For 3No. settlement cells For 4No. settlement cells For 5No. settlement cells For 6No. settlement cells For 7No. settlement cells For 7No. settlement cells For 8No. settlement cells For 9No. settlement cells For 11No. settlement cells For 11no. settlement cells For 11no. settlement cells Terminal cabinet; 600mm x 600mm x 250mm, includes wall mounting and shuttering. For up to 4No. cell terminal panel
8-3.10-3 8-3.10-4 8-3.10-5 8-3.10-6 8-3.10-7 8-3.10-8 8-3.10-9 8-3.10-10 8-3.10-11 W6-5.1 W6-5.2	For 3No. settlement cells For 4No. settlement cells For 5No. settlement cells For 6No. settlement cells For 7No. settlement cells For 7No. settlement cells For 8No. settlement cells For 9No. settlement cells For 11No. settlement cells For 11no. settlement cells For 11no. settlement cells Terminal cabinet; 600mm x 600mm x 250mm, includes wall mounting and shuttering. For up to 4No. cell terminal panel
58-3.10-3 58-3.10-4 58-3.10-5 58-3.10-6 58-3.10-7 58-3.10-8 58-3.10-10 58-3.10-11 W6-5.1 W6-5.2 nstallation Equipment 58-5.1	For 3No. settlement cells For 4No. settlement cells For 5No. settlement cells For 6No. settlement cells For 7No. settlement cells For 7No. settlement cells For 8No. settlement cells For 10No. settlement cells For 11No. settlement cells For 11No. settlement cells Terminal cabinet; 600mm x 600mm x 250mm, includes wall mounting and shuttering. For up to 4No. cell terminal panel Terminal cabinet; 800mm x 600mm x 250mm, includes wall mounting and shuttering. For up to 8No. cell terminal panel
58-3.10-3 58-3.10-4 58-3.10-5 58-3.10-6 58-3.10-7 58-3.10-8 58-3.10-9 58-3.10-10 58-3.10-11 58-5.10-11	For 3No. settlement cells For 4No. settlement cells For 5No. settlement cells For 6No. settlement cells For 7No. settlement cells For 7No. settlement cells For 8No. settlement cells For 9No. settlement cells For 10No. settlement cells For 11No. settlement cells Terminal cabinet; 600mm x 600mm x 250mm, includes wall mounting and shuttering. For up to 4No. cell terminal panel Terminal cabinet; 800mm x 600mm x 250mm, includes wall mounting and shuttering. For up to 8No. cell terminal panel
58-3.10-3 58-3.10-4 58-3.10-5 58-3.10-6 58-3.10-7 58-3.10-8 58-3.10-10 58-3.10-11 W6-5.1 W6-5.2 **nstallation Equipment 58-5.1 58-5.2	For 3No. settlement cells For 4No. settlement cells For 5No. settlement cells For 6No. settlement cells For 7No. settlement cells For 8No. settlement cells For 9No. settlement cells For 10No. settlement cells For 11No. settlement cells Terminal cabinet; 600mm x 600mm x 250mm, includes wall mounting and shuttering. For up to 4No. cell terminal panel Terminal cabinet; 800mm x 600mm x 250mm, includes wall mounting and shuttering. For up to 8No. cell terminal panel
58-3.10-3 58-3.10-4 58-3.10-5 58-3.10-6 58-3.10-7 58-3.10-8 58-3.10-10 58-3.10-11 W6-5.1 W6-5.2 mstallation Equipment 58-5.1 58-5.2 W6-7.1	For 3No. settlement cells For 5No. settlement cells For 6No. settlement cells For 7No. settlement cells For 7No. settlement cells For 8No. settlement cells For 9No. settlement cells For 10No. settlement cells For 11No. settlement cells Terminal cabinet; 600mm x 600mm x 250mm, includes wall mounting and shuttering. For up to 4No. cell terminal panel Terminal cabinet; 800mm x 600mm x 250mm, includes wall mounting and shuttering. For up to 8No. cell terminal panel Placing head; for borehole installation Placing tube; 3 metre length, for use with placing head \$8-5.1 Water circulating unit





MAN-140

Vibrating Wire Water Settlement Cell